


# **PRELIMINARY PROGRAMME**



ANNUAL SCIENTIFIC MEETING 28 – 30 JUNE 2017 ICC BIRMINGHAM



# **s**tryker



# **CONTENTS**

INTRODUCTION FROM THE BAOMS PRESIDENT

4

**BAOMS COUNCIL 2017** 

4

**EXHIBITION PLAN & LISTINGS** 

5

#### **SCIENTIFIC PROGRAMME**

WEDNESDAY 28 JUNE

9

THURSDAY 29 JUNE

П

FRIDAY 30 JUNE

14

**EPOSTER PRESENTATIONS** 

**17** 

LIST OF SPEAKERS

00

# CONTINUING PROFESSIONAL DEVELOPMENT (CPD)

This scientific meeting aims to provide attendees with the opportunity to gain up to date knowledge on the latest developments in research, audit, education, surgical techniques, clinical patient management and outcomes in the field of oral and maxillofacial surgery.

This is delivered through seminars led by experts in their field, masterclasses and short papers presenting the latest research and developments.

Participants should verify their own attendance record out of the maximum hours available, which have been calculated as follows:

Wednesday 28 JuneCPD hours5.25Thursday 29 JuneCPD hours6.25Friday 30 JuneCPD hours6.25

#### CERTIFICATES OF ATTENDANCE

Certificates of attendance indicating the CPD hours for the elements of the meeting booked by the attendee will be sent by email after the conference.

### SIGNING THE ATTENDANCE REGISTER

In order to meet the requirements of verifiable CPD attendees should sign in at the Registration Desk on each day that they attend the conference. BAOMS is required to keep this attendance record on file in order for CPD hours to be considered verifiable. Your cooperation is much appreciated.

#### **FVALUATION FORMS**

**SPONSORS** 

The provision and holding on file of delegate evaluation forms is another requirement of verifiable CPD. Please ensure that you complete the form which is included in your delegate pack and either hand it in at the Registration Desk or send it to the BAOMS Office immediately after the meeting. Your cooperation is much appreciated.







**GOLD** SPONSORS

PLATINUM SPONSOR



SILVER SPONSORS











### COUNCIL 2017

President: Stephen Dover
Vice President: Ian C Martin
President Designate: Satyesh Parmar
Immediate Past President: Peter Brennan
Honorary Secretary: Austen T Smith
Honorary Treasurer: Ian S Holland
Editor: David A Mitchell

Chairman of Council: Patrick Magennis

Council members:

Robert P Bentley Kathleen Fan David J W Keith James A McCaul Iain H McVicar

Vinita Shekar Alistair Smyth

Meera Thavarajah

Consultants and Specialists'
Representative: Robert J Banks

Consultants and Specialists' Deputy Representative: **Bhavin Visavadia** 

Fellows in Training Representative:

Nabeela Ahmed

Deputy Fellows in Training Representative: **Ambika Chadha** Junior Trainees and Members' Representative: **James Higginson** Chair SAC OMFS (Co-opted):

David A Koppel

### **STEPHEN DOVER** BAOMS PRESIDENT 2017

I look forward to welcoming you to the 55th annual conference of the British Association of Oral and Maxillofacial Surgeons at the International Conference Centre (ICC) in Birmingham's city centre on Wednesday 28th – Friday 30th June. The theme of the conference is 'Opportunities and Challenges'. I hope to inspire the consultants of the future to look at the full scope of our speciality when considering their careers.

There are three pre-conference events with a limited number of places:

A two day cadaver workshop has been organised by Liviu Hanu-Cernat on Monday 26th and Tuesday 27th June. It will be based in the Surgical Training Centre, Coventry, and is sponsored by Stryker. The course is heavily subsidised and will include aspects of aesthetic facial surgery, orbital access, tm joint approaches including access to the condyle and condylar neck fractures, exposure of the upper facial skeleton via a coronal flap, calvarial bone harvesting and management of the frontal sinus.

Straumann are sponsoring a one day oral implantology workshop, to be held in Birmingham on Monday 26th June. The course will include pre-operative assessment including CADCAM techniques for implant positioning and surgical guide production, surgical approaches and techniques, a practical workshop with a variety of implant designs and an introduction to more advanced grafting techniques.

Another one day implant course will be held on Tuesday 27th June, in Birmingham. The course will be led by Rob Banks and focusses on the more advanced techniques in oral implantology. The topics will include the use of 'All on Four' type reconstructions of the edentulous jaws, sinus floor grafting, localised ridge augmentation and the use and placement of zygoma implants. There will be practical workshops for delegates to gain hands on experience of the equipment and implants.

The conference starts on Wednesday morning 28th June. My colleague Andrew Monaghan will be delivering the President's lecture on 'The Evolving Management of Vascular Anomalies'. There is a national shortage of surgeons willing to take on these challenging patients and therefore a real opportunity to develop and deliver a service. Throughout the three days there are international speakers from America, Australia, India, Germany and Portugal, along with established UK experts, presenting keynote lectures on trauma management, facial deformity including cleft and craniofacial conditions, aesthetic surgery, paediatric maxillofacial surgery, reconstructive techniques including distraction, implantology. cranioplasty and tm joint surgery. There will be an update on Getting It Right First Time and a report on DFTs in OMFS.

Recruitment of trainees into surgery is currently a significant challenge. Time has been set aside to discuss how best to manage this within our own specialty, including a debate on the need for, and alternatives to, two degrees. Sat Parmar will chair the session.

Research has long been under-represented within OMFS. I have asked Professor Richard Shaw to present on the opportunities for clinical research in today's NHS. Three who have done this will follow him, present their research and comment on the challenges that they have faced. I hope that this session will inspire others to follow in their footsteps.

The Norman Rowe Lecture will be delivered by Professor Sir Keith Porter, Professor of Clinical Traumatology at the Queen Elizabeth Hospital, Birmingham. He will discuss how care of the critically injured in armed conflict has influenced civilian practice.

The social programme begins on the Wednesday evening with the President's reception in the ICC. Entertainment will be in the form of a Caribbean Steel Band. The annual black tie dinner will be in the Birmingham Town Hall on Thursday 29th June. This is a Grade I listed concert hall that stands in the city centre; it is walking distance from the ICC. Subject to demand, we are also hoping to operate a Creché during the main meeting. Please email office@baoms.org.uk before May 2, 2017 for information.

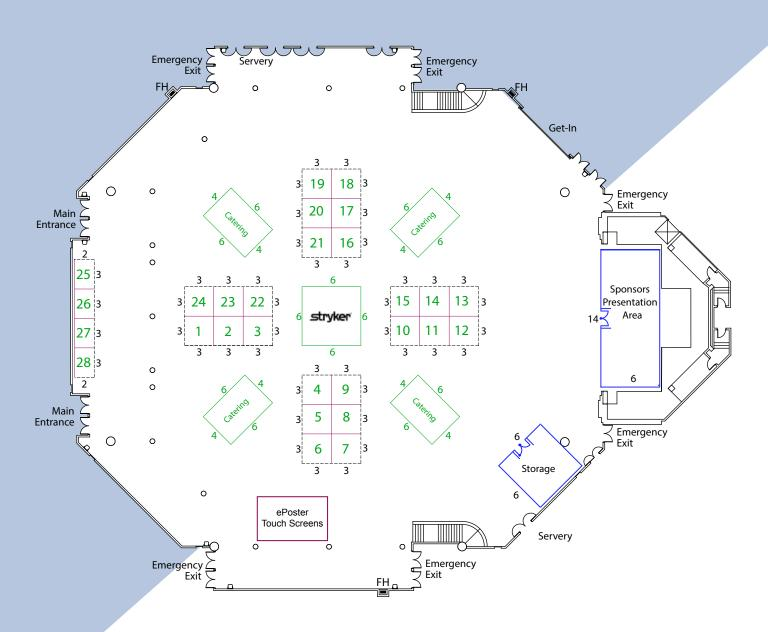
I hope that this gives you a flavour of what to expect in Birmingham and that it will encourage you to register and contribute to the event. I look forward to welcoming you to the ICC in June.



### **EXHIBITION FLOORPLAN**

**EXHIBITORS** 

Osstem UK



HALL 3 AT ICC, BIRMINGHAM, UK

Changing Faces

STAND NUMBER	NAME OF COMPANY		STAND NUMBER	NAME OF COMPANY	
Central space	Stryker	Main Sponsor	13/14	KLS Martin	Gold sponsor
1/24	DePuy Synthes Ethicon	Gold sponsor	15	Renishaw	
2	Avita Medical		16	Dolphin Imaging	
3	General Medical		17/18	BAOMS	
4	Nobel Biocare	Silver sponsor	19	Mercian Surgical	
5	3D Systems		20	Hospital Innovations	
6	Sigmacon		21	Cook Medical	Silver sponso
7	vacant		22	Straumann	
8	TMJ Concepts		23	NHS Blood and Transplant	
9	Norgine	Silver sponsor	25	NFORC/Saving Faces	
10	Neoss		26	Mercy Ships	
11	AO UK		27	EACMFS/Mercy Ships	
12	Osstana LIV		20	Cl : F ' '	

"Operative techniques and surgical approaches in maxillofacial surgery with fresh frozen cadavers."

2 day cadaveric dissection course aimed at specialist trainees

West Midlands Surgical Training Centre, Coventry June 26 & 27 2017



Course Director: Mr Liviu Hanu-Cernat, Consultant Maxillofacial Surgeon

Univeristy Hospital Coventry & Warwickshire

Topics include: Aesthetics, TMJ approaches, Orbital access,

**Craniofacial management** 



**stryker** 





# TWO DAY PRE-MEETING COURSE - Monday 26 and Tuesday 27 June 2017

# 'Operative techniques and surgical approaches in maxillofacial surgery with fresh frozen cadavers'

Lead clinician: Mr Liviu Hanu-Cernat, Consultant Maxillofacial Surgeon, University Hospital, Coventry and Warwickshire

Monday 26 and Tuesday 27 June 2017. Two day cadaveric dissection course aimed at specialist trainees. Supported and run by Stryker - the Platinum sponsor for BAOMS Annual Meeting 2017. 14 CPD hours allocated by BAOMS for full attendance. (Limited to 24 attendees). West Midlands Surgical Training Centre, University Hospitals Coventry and Warwickshire, Coventry CV2 2DX.

Faculty to be confirmed. Fresh frozen cadavers and all instruments and equipment included. Daytime catering included. Overnight accommodation not included.

#### Outline programme

#### Monday 26th June 2017

**strvker** 

0800	Registration and coffee			
0830	Aesthetics – Brian Musgrov	<b>e</b> and	Tim	Mellor

Lectures on dermal fillers and Botulinum A toxin

Local skin flaps in facial reconstruction

Facial rejuvenation surgery Operative practice

1015 Dermal fillers and Bot Tox injections, blepharoplasty, rhytidectomy, facial skin flaps

Exhibition and lunch 1300

1400 The Orbit - To be advised

> Lectures on Orbital anatomy and surgical approaches, Orbital trauma from an ophthalmic perspective

Operative practice

1500 Surgical approaches to the orbit, orbital floor, inferior orbital rim

Surgical approaches to the zygoma, fronto-zygomatic reconstruction

1715 Close of day

#### Tuesday 27th June 2017

0830	The Temporo-mandibular joint – Louis Mercuri and Bernard Speculand
	Lectures on surgery of the tm joint and access to the condyle – <b>Alan Attard</b> Operative practice
0930	Tmj arthroscopy and arthrocentesis
	Eminectomy and high condylar shave
	Approaches to the fractured mandibular condyle
1300	Lunch
1400	Craniofacial management – Martin Evans and Kevin McMillan
	Lectures on surgical approaches for craniofacial trauma, frontal sinus management
	Operative practice
1500	Coronal flap, pericranial flap, anterior craniotomy, cranialisation of frontal sinus
	Harvesting of calvarial bone grafts

1700 Closing remarks





# ONE DAY PRE-MEETING COURSES - Monday 26 June 2017

# 'An introduction to oral implantology for oral and maxillofacial surgeons to include practical sessions on implant placement'

Led by: Mr Anthony J Summerwill, Specialist in Restorative Dentistry, Prosthodontics & Periodontology

Monday 26 June 2017. One day pre-meeting BAOMS Implants workshop in conjunction with Struamann. (Limited to 18 attendees). 6.5 CPD hours allocated by BAOMS for full attendance.

Dolce and Fortissimo Rooms, Hyatt Regency Hotel, Birmingham

#### Outline programme



0900	Patient assessment and evaluation of treatment options
0930	Assessment of risk
1000	Consent and patient communication
1030	Tea/coffee
1050	Extraction / ridge preservation and temporization
1115	3d planning - radiographs and surgical guides
1145	The Straumann system and surgical principles to include placement on model
1300	Lunch
1400	Flap design / bone handling and suturing
1430	Contour augmentation and particulate grafting - membrane stabilization
1500	Selection and use of healing abutments - to include implant exposure and soft tissue handling
1530	Tea/coffee
1545	Advanced planning techniques and guided surgery
1615	Prosthodontic management and complications
1700	Finish







# ONE DAY PRE-MEETING COURSES – Tuesday 27 June 2017

# 'Implant treatment for compromised bone situations and the Edentulous arch' All-on-4® Treatment Concept

Led by: Mr Robert Banks, Consultant Oral and Maxillofacial Surgeon

Tuesday 27 June 2017. One day pre-meeting BAOMS Implants workshop (Limited to 18 attendees). 7 CPD hours allocated by BAOMS for full attendance. Dolce Room, Hyatt Regency Hotel, Birmingham

#### Course overview

Expanding the clinician's awareness of surgical treatment options for edentulous arches, this advanced course will look at both fixed and removable options, including the All-on-4 concept. Participants will focus on the practical skills necessary to select and treat edentulous patients. Hands-on exercises and demonstrations enable participants to experience surgical solutions and the components needed more fully. This course is designed for clinicians who have extensive experience in implant dentistry

#### Learning objectives

- Review biological and anatomical considerations of the edentulous arch
- Explore diagnostics and treatment planning including anatomical and esthetic considerations
- · Assess indications, contraindications and surgical and prosthodontic options for different patient groups
- Examine treatment options for the edentulous arch in compromised bone situations
- · Compare graftless vs grafted procedures (All-on-4, short implants, narrow implants, sinus lifting, zygomatic implants)
- · Consider surgical and restorative procedures for immediate loading
- · Appraise treatment options for edentulous arches including fixed and removable options
- Discuss maintenance of implants and how to manage complications in the edentulous patient
- Review supporting scientific literature and clinical evidence

#### Outline programme

08	345	Registration and welcome – Tea/coffee
09	00	Introduction and shared course objectives
09	15	Overview: All-on-4 history and science – how we got here, and where we are going?
10	30	Treatment planning, patient selection and case assessment: What are my options? • Sinus lift vs Ao4? • Kois risk assessment and patient selection • Planning a predictable case outcome • Essential patient information and consent
-11	15	Break
П	30	Treatment planning study models and images: Case I and Case 2 or delegate case discussion
12	15	Nobel Clinician update and scanning protocol for surgical stents. Nobel Communicator – PDF export and viewer files.
13	00	Lunch
13	30	<b>Surgical Requirements for implant placement:</b> Malo Protocols • Restorative planning of the patient • Laboratory preparation of the patient • Surgical preparation of the patient
14	00	Hands on Models.All on 4 angled implant placement
15	00	Break
15	15	All on 4 principles applied to the oncology patient in OMFS
15	45	Immediate and long term care and follow up/complications: Implant and prosthetic failures • Long term follow up and restorative options of the All-on-4 patient
16	45	Conclusion, debrief and course review
14	00	Flap design / bone handling and suturing
14	30	Contour augmentation and particulate grafting – membrane stabilization
15	00	Selection and use of healing abutments - to include implant exposure and soft tissue handling
15	30	Tea/coffee
15	45	Advanced planning techniques and guided surgery
16	15	Prosthodontic management and complications
17	00	Finish





#### **BOOK YOUR PRE-MEETING COURSES**

Limited places. Please book early. Special rates for BAOMS members.

#### Two day cadaveric dissection course aimed at specialist trainees

Monday 26 and Tuesday 27 June 2017. West Midlands Surgical Training Centre, University Hospitals Coventry and Warwickshire, Coventry CV2 2DX

Supported and run by Stryker – the Platinum sponsor for BAOMS Annual Meeting 2017

#### 'Operative techniques and surgical approaches in maxillofacial surgery with fresh frozen cadavers'



Lead clinician: Mr Liviu Hanu-Cernat, Consultant Maxillofacial Surgeon, University Hospital, Coventry and Warwickshire I4 CPD hours allocated by BAOMS for full attendance.

Cost: £500 for BAOMS members includes cadavers, instruments, equipment and daytime catering (this course in limited to 24 participants)

Book this course online now



#### One day pre-meeting implant course

Monday 26 June 2017. Dolce and Fortissimo Rooms, Hyatt Regency Hotel, Birmingham

Supported and run by Straumann

6.5 CPD hours allocated by BAOMS for full attendance.

# 'An introduction to oral implantology for oral and maxillofacial surgeons to include practical sessions on implant placement'



Led by: Mr Anthony J Summerwill, Specialist in Restorative Dentistry, Prosthodontics & Periodontology

Cost: £200 for BAOMS members to include daytime catering and all equipment (this course in limited to 18 participants)

Book this course online now



#### One day pre-meeting implant course

Tuesday 27 June 2017. Dolce Room, Hyatt Regency Hotel, Birmingham

# 'Implant treatment for compromised bone situations and the Edentulous arch' All-on-4® Treatment Concept

Led by: Mr Robert Banks, Consultant Oral and Maxillofacial Surgeon

7 CPD hours allocated by BAOMS for full attendance.

Cost: £200 for BAOMS members to include daytime catering and all equipment (this course in limited to 18 participants)

Book this course online now







1110



Main meeting platinum sponsor: **stryker** 

# WEDNESDAY 28 JUNE 2017

0600-1300	Exhibition setting up in Hall 3 (no access for delegates)
0930	Registration opens in main foyer (outside Hall 3)
1000-1045	Fellows in Training Meeting - Hall
1000-1045	Members and Junior Trainees' Meeting - Hall 5
1100	Welcome from BAOMS President, Stephen Dover - Hall $$ I

#### Interested in a Creché?

Email office@baoms.org.uk by May 2, 2017

#### PRESIDENT'S LECTURE HALL |

# The evolving management of vascular anomalies

Mr Andrew Monaghan, Consultant Oral and Maxillofacial Surgeon, Queen Elizabeth and Birmingham Children's Hospitals

#### **FREE PAPER SESSIONS** 1200-1311

Hospital

		5 minutes for each presentation and 2 minutes to sv	wap speakers w	vith	questions in middle and end of session
ONC	OL	OGY Hall I	SKIN	На	II 5
Session ch	nairs	to be advised to be advised	Session ch	airs:	to be advised to be advised
1200	I	iKnife Rapid Evaporative Ionisation Mass Spectrometry (REIMS) Technology In Head and Neck Surgery. A Ex Vivo Feasibility Study – Mr Jag Dhanda, Queen Victoria Hospital, East Grinstead	1200	2	Incorporating Oculoplastic Surgery exposure into OMFS Specialist Training — Mr Karl Payne, Worcestershire Royal Hospital
1207	3	Changes in the Primary Tumour Staging for Oral Cancer - validation of the 8th UICCTNM staging — Dr Drazsen Vuity, Queen Elizabeth University Hospital, Birmingham	1207	4	Cutaneous Squamous Cell Carcinoma (CSCC) of the Head and Neck:An analysis of 727 patients over 6 years — Dr Samantha Houlton, St Richards Hospital, Chichesterham
1214	5	Detection of secondary pathology on staging and follow up PET scan for patients with head and neck cancer  – Mr Matthew Idle, North Memorial Medical Center, Minneapolis, USA	1214	6	The UK national histopathology form for skin biopsies: a potential solution for the future. Understanding difficulties encountered during data analysis for cutaneous malignancies — Dr Samantha Houlton, St Richards Hospital
1221	7	Ultrasound guided Localisation in the Management of Head and Neck Iesions – Mr Khari Lewis, Royal Sussex County Hospital	1221	8	Dermoscopy – Dermatologists only? – Miss Lisa Greaney, Royal Surrey County Hospital, Guidford
1228-1236	6	Questions half way approximately 2 minutes per paper	1228-1236		Questions half way approximately 2 minutes per paper
1236	9	How reliable are radiological investigations at predicting tumour stage? – Ms Nicola Mahon, Worcester Royal Hospital	1236	10	Comparison of the American Joint Committee on Cancer and Brigham and Women's Hospital Staging Systems for Cutaneous Squamous Cell Carcinoma of the Head and Neck: A 6 year review — Mr Conor Bowe, St Richards Hospital Chichesterl
1243	П	How reliable are radiological investigations at predicting nodal stage?— Ms Nicola Mahon, Worcester Royal	1243	12	Confidential Image Transfer: An Ethico-Legal Dilemma  – Miss Rhea Chouhan, Queen Elizabeth Universty

Hospital Birmingham



 		_			
71	$\frown$		$\boldsymbol{\smallfrown}$	~	Hall
V. I	•			т	

1250 13 Sentinel Node Biopsy in oral squamous cell carcinoma: Analysis of error in a cohort of 100 consecutive cases -Dr Adam Holden, Gloucestershire Royal Hospitals

1257 15 Clinical and translational implications of the amoeboid cell in oral cancer – Mr Navin Vig, Barts Health London

1257-1311 Questions approximately 2 minutes per paper

#### **SKIN** Hall 5

1257

1250 14 An audit of unplanned returns to theatre in a regional Oral and Maxillofacial Surgery Unit - Dr Hao-Hsuan (Mark) Tsai, Royal Dental Hospital of Melbourne

> 16 Cost implications for treatment of facial and scalp lacerations in the Emergency Department – Dr Angelo Zavattini, Queen Elizabeth University Hospital, Birminghamon

1257-1311 Questions approximately 2 minutes per paper

1315 LUNCH IN EXHIBITION HALL / Consultants and Specialists' Meeting - Hall 5

#### OPEN DEBATE HALL I 1415

#### Training: opportunities and challenges

Chaired by: Mr Sat Parmar, Consultant Oral and Maxillofacial Surgeon, Queen Elizabeth Hospital, Birmingham

A wide ranging discussion with invited panel members exploring current and future issues that will impact on the quality of OMFS training and future delivery of care.

Topics will include how can we shorten training, the new junior doctor contract, 'Shape of Training', research and employment opportunities during the second degree and raising the profile of OMFS with medical and dental students, dentists and doctors.

1530 TEA IN EXHIBITION

1600

1700

Paediatric maxillofacial surgery: an overview - Professor Andrew Heggie, Associate Professor, Section of OMFS, Department of Plastic and Maxillofacial Surgery, Royal Children's Hospital of Melbourne, Australia

1630 Virtual planning for complex facial deformities: The Houston experience - Dr Jaime Gateno, Professor of Oral and Maxillofacial Surgery, Houston Methodist Hospital, USA

Sponsored by





Total Alloplastic Temporomandibular Joint Replacement Clinical and Laboratory Update - Professor Louis Mercuri, Visiting Professor, Department of Orthopaedic Surgery, Rush University Medical Centre, Chicago and the Clinical Consultant for TMJ Concepts, Ventura California, USA

Sponsored by



1730 Differential Subcranial Distraction: the view from standing on the shoulders of Tessier and Ilizarov – Dr Richard Hopper,

Professor, Department of Surgery, University of Washington, Surgical Director, Craniofacial Center, Seattle Children's Hospital, USA

3D SYSTEMS Sponsored by

 $\label{eq:continuous} \mbox{Dr Hopper's lecture was supported by an unrestricted educational grant from 3D Systems}$ 

1800 Questions



Down Surgery Prize Michael T Simpson – Citation to be given by: Michael Davidson

BAOMS Surgical Prize Kathleen Fan – Citation to be given by: to be confirmed

President's Prize Helen Witherow Norman Rowe Clinical Prize Jahrad Haq

Paul Toller Research Prize Jointly awarded to: Clare Schilling and Navin Vig

Members' Prize Danyal Awal

Intercollegiate Medal Leandros-Vassilios Vassiliou

Platinum/main Sponsor Prize Stryker

1915-2030 Welcome reception in exhibition – wine, nibbles and The Pantasy Steel Band - the finest Pan Sounds around! - Hall 3

### THURSDAY 29 JUNE 2017

**O730-0830** Masterclasses – Hall 3 on the balcony

Masterclasses limited to 15 delegates registered to attend the main meeting

MCI Current concepts in the management of temporo-mandibular joint disorders – Louis Mercuri and Bernie Speculand

TMJ CONCEPTS

MC2 Management of complex midface and anterior skull base trauma: the Seattle approach—Richard Hopper

**3D SYSTEMS** 

MC3 The role of rhinoplasty and zygomatic osteotomies in orthognathic surgery – Andrew Heggie

MC4 Paediactric maxillofacial surgery: short case discussions with an eye on the exam — Rhodri Williams

0800 COFFEE IN EXHIBITION HALL 3

#### 0830-0942 FREE PAPER SESSIONS

5 minutes for each presentation and 2 minutes to swap speakers with questions in middle and end of session

0837

0844

#### **OTHER** Hall I

Session chairs: to be advised to be advised

0830 17 Autogenous bone augmentation for congenital hypodontia and trauma – Mr Johno Breeze, Queen Elizabeth Hospital, Birmingham

19 GreenBone – plant-derived nanoparticles with osteogenic and anti-inflammatory properties – Dr Katarzyna
 Gurzawska, University of Birmingham

0844 21 Novel silk protein barrier membranes for guided bone regeneration – Professor Ralf Smeets, University Medical Center Hamburg-Eppendorf; Department of Oral and Maxillofacial Surgery

#### **ONCOLOGY** Hall 5

Session chairs: to be advised to be advised

0830 18 Pilot experience of acupuncture in ameliorating the gag reflex in posterior tongue and oropharyngeal biopsies – Mr Mohamed Imran Suida, Mid-Yorkshire Hospitals Trust

20 The Management of Head and Neck Tumours in Children Teenagers and Young Adults (CTYA) treated by the Head and Neck Cancer Multidisciplinary Team at University Hospitals Bristol NHS Foundation Trust from 2006-2016 – Mr Alex Orchard, University Hospital Bristol NHS Foundation Trustm

Bristoi NH3 Foundation Trustm

22 Management of Proliferative Verrucous Leukoplakia: justification for a conservative approach – Dr Eyituoyo Okoturo, Lagos state university college of medicine/ University of Liverpooll





OT		_		
		167	വ	

0851 23 Prospective Outcome analysis of the Management of TMJ Ankylosis using Total TMJ replacement. – Mr Zia Khan, Queen's Medical Centre, Nottingham University Hospital NHS Trust

0858-0906 Questions half way approximately 2 minutes per paper

0906 25 Evolution in surgical technique with custom Biomet tempero-mandibular joint (TMJ) replacements: Is intra-operative inter-maxillary fixation necessary in TMJ replacement? – Mr Martin Dodd, Aintree University Hospitals

0913 27 TMJ Quality of Life Outcomes Following Joint
Replacement at I Year Using Short Form 36
Questionnaires – Dr Benjamin Gupta, Queen's Medical
Centre, Nottingham

79 Facial Imaging in Shock Trauma – Who cares?
 Mr John Paul Wells, Morriston Hospital, Swansea

0927 31 The evolution of post-traumatic orbital reconstruction utilising custom-made PEEK implants with navigation guidance – Mr Ibraz Siddique, Sheffield Teaching Hospital

0934-0942 Questions approximately 2 minutes per paper

#### **ONCOLOGY** Hall 5

0858-0906

0920

0927

0851 24 The management of lip squamous cell carcinoma – Miss Zahraa Ahmad, University Hospitals Birmingham

0906 26 Efficacy of the venous flow coupler in invasive free flap monitoring and its impact on flap salvage: experience from a pilot cohort – Dr Mangesh Salker, Leeds

Questions half way approximately 2 minutes per paper

Teaching Hospitals

0913 28 Comparison of treatment outcomes for oral squamous cell carcinoma between non-smokers and smokers from a prospective tissue bank cohort – Mr Michael Ho, Leeds Teaching Hospitals NHS Trust

30 Free Style Proximal Peroneal Artery Perforator (PPAP)
Flap:An Alternative to the Radial Forearm Flap for Head
and Neck Reconstruction — Mr Samuel Mattine,
Worcestershire Acute Hospitals NHS Trust

32 Early post-operative outcomes using trans zygomatic approach for the treatment of sphenoid wing meningiomas – Dr Leah Finan, Queen's Medical Centre, Nottingham

0934-0942 Questions approximately 2 minutes per paper

#### 1000 ANNUAL GENERAL MEETING HALL I

1100 COFFEE IN EXHIBITION

1130-1300 **SYMPOSIUM** HALL I

### Aesthetic and Cleft

1130 Aesthetic facial surgery: practice, outcomes and regulation – Mr Tim Mellor, Consultant Oral and Maxillofacial Surgeon, Portsmouth

Developing a comprehensive cleft service: opportunities and challenges – Mr Alistair Smyth, Consultant Oral and

Maxillofacial Surgeon, Leeds

1220 Evidence Based Morpho-functional Primary and Secondary palatoplasty – Professor Srinivas Gosla Reddy, Director,

GSR Institute of Craniofacial and Facial Plastic Surgery, Hyderabad, India

1245 Panel: Questions and Answers

1155

1300 LUNCH IN EXHIBITION

<u>s</u> tryker	
	15

1300	LUNCH SYMPOSIUM IN SPONSORS PRESENTATION AREA Stryker
1400-1600	SYMPOSIUM HALL I
	Reconstructive options in maxillofacial surgery
1400	Composite microvascular reconstruction: techniques and outcomes – Mr Tim Martin, Consultant Oral and Maxillofacial Surgeon, University Hospital Birmingham
1420	Reconstruction of the maxilla and mandible by distraction osteogenesis – Dr Alberto Pereira, Head of Department, Portugese Armed Forces Hospital, Unit of Plastic Reconstruction and Maxillofacial Surgery, Portugal
1440	Implant based reconstruction of the maxilla and maxillary defects – Mr Andrew Dawood, Consultant Oral and Maxillofacial Surgeon, London
1500	Calvarial vault reconstruction: Opportunities and challenges – Mr Robert Bentley, Consultant Oral and Maxillofacial Surgeon, King's College Hospital
1520	Technology and biology – how does CMF reconstructive surgery profit from an adequate balance? – Professor Dr. Nils-Claudius Gellrich, Director, Department of Oral and Maxillofacial Surgery, Hannover Medical School, Germany
1540	Panel: Questions and Answers
1600	TEA IN EXHIBITION
1600-1800	Academic Research meeting – largest masterclass room on balcony of Hall 3 – Professor Richard Shaw
1615-1727	FREE PAPER SESSIONS

5 minutes for each presentation and 2 minutes to swap speakers with questions in middle and end of session

Session chairs: to be advised

to be advised

			1 1 - 11
	LLAI		нап

1643- 1651

MISCE	Ц	LANEOUS Hall I
Session chai	irs:	to be advised to be advised
1615	33	Clinical coding from 2020:A Time of Change - Guarding OMFS interests — Mr Austen Smith, Sheffield and Barnsley Hospitals
1622	35	maxfacts – a novel comprehensive online resource for patients, carers and professionals – Mr David Mitchell, Calderdale & Huddersfield NHS Foundation Trust
1629	37	Complaints about Trainers and Training - Two useful resources for trainers, trainees and training rotations - Mr Patrick Magennis, Aintree University Hospital
1636	39	MTReC: Facilitating High Quality Surgical Research Through A Trainee Led Collaborative — Dr Alastair Henry, Abertawe Bro Morgannwg University Health Board

Questions half way approximately 2 minutes per paper

#### **AESTHETIC & ORTHOGNATHIC Hall 5**

1615 34 Long term relationship between the nasolabial angle and the cinch suture in patients undergoing Le fort l orthognathic surgery. A long-term study - Mr Karl Payne, Worcestershire Royal Hospital 1622 36 Long term relationship between alar base width and lip length in patients undergoing Le Fort 1 orthognathic surgery: a long term study - Dr Lino Locurcio, Ashford & St. Peter's Hospitals

- 1629 38 Simultaneous maxillo-mandibular distraction as a single treatment modality for correction of facial deformities presenting with maxillary cant - Professor Divya Mehrotra, King George's Medical University, Lucknow,
- 1636 **40** Five-year experience of SARPE in a craniofacial setting: outcomes, complications and learning points - Mr Jahrad Haq, Chelsea and Westminster Hospital, London
- 1643-1651 Questions half way approximately 2 minutes per paper

# MISCELLANEOUS Hall I

1651 41 Do Oral and Maxillofacial Surgery (OMFS) Posts Improve Oral and Dento-Alveolar Surgery Confidence in Dental Core Trainees (DCTs)? – Mr Ross Keat, Birmingham Community Healthcare NHS Foundation Trust

1658
43 Maxfax SHO – How is it going? A survey of the experiences and perceptions of new-starter dental foundation trainees, two months into commencing their first posts as SHOs within Maxillofacial Surgery

– Miss Harlene Kaur, University of Bedfordshire

1705 45 Changes in the 'first' degrees of those entering Oral and
Maxillofacial Surgery (OMFS) Specialty Training (ST) 20132016 – For the first time a majority of those entering
OMFS ST training in 2016 originate from medicine – Mr
Patrick Magennis, Aintree University Hospital, Liverpool

1712 47 Dental pain – a benign process or cause of crisis? – Miss Nabeela Ahmed, Queen's Medical Centre, Nottingham

1719-1727 Questions approximately 2 minutes per paper

#### **AESTHETIC & ORTHOGNATHIC Hall 5**

1651 42 Lip numbness does not adversely affect Quality of Life or patient satisfaction following mandibular orthognathic surgery – Miss Zahraa Ahmad, University Hospitals Birmingham

44 Two Surgeon Operating for RTT (return to theatre) in Orthognathic Surgery – A new Gold Standard – Miss Daljit Dhariwal, Oxford University Hospitals NHS Trust

46 The East Grinstead Consent Collaborative National Audit of Consent of 6202 Patients; A Precedence and Final Summary of Results – Mr Jag Dhanda, Queen Victoria Hospital, East Grinstead

48 Perioperative assessment and management of maxillary sinus function around the time of maxillofacial surgical procedures – Mr Jonathan Collier, Chelsea & Westminster Hospital, London

1719-1727 Questions approximately 2 minutes per paper

1930 for 2000 ANNUAL BLACK TIE DINNER TOWN HALL, BIRMINGHAM

Tickets are £70 - for registered delegates

Book now via online registration only



# **FRIDAY 30 JUNE 2017**

**O730-0830** Masterclasses – Hall 3 on the balcony

Masterclasses limited to 15 delegates registered to attend the main meeting

MC5 Complex facial deformity: virtual planning and case based discussions – Dr Jaime Gateno

MC6 The use of 3D printing for oncology and skull base access: patient specific solutions – Shakir Mustafa, Cellan Thomas,

1658

1705

1712

and Saty Bhatia, in collaboration with Renishaw

MC7 Skin: short case discussions with an eye on the exam – Keith Webster

**COFFEE** HALL 3

0830 – 0951 FREE PAPER SESSIONS

5 minutes for each presentation and 2 minutes to swap speakers with questions in middle and end of session

#### ONCOLOGY Hall I

Session chairs: to be advised to be advised

**49** 5 year prospective review of a one-stop head and neck

lump service – Dr Alireza Esfandiari, Kings College

Hospital

#### **CLEFT & CRANIOFACIAL** Hall 5

Session chairs: to be advised to be advised

0830 50 Coffee cups to learn palate surgery: A simple and cheap simulator for technical skills acquisition – Miss Ioanna Dimasi, Great Ormond Street Hospital, London

For registration and full programme

ONC	OL	OGY Hall I	CLEFT	Г 8	CRANIOFACIAL Hall 5
0837	51	Single Centre Tracheostomy Blockage and Displacement Rates – an 18 year experience – Dr Julia Palmer, Royal London Hospital	0837	52	A novel approach for the three-dimensional evaluation of facial asymmetry of unilateral cleft lip and palate patients (UCLP) — Mrs Dhelal Al-Rudainy, Glasgow Dental School, School of Medicine, College of Medical, Veterinary and Life Sciences, University of Glasgow, Glasgow
0844	53	Early oral cavity squamous cell carcinoma (pT1): a selective approach to surgical intervention in the neck is justified: a 10-year single centre retrospective review — Mr loan Davies, St George's University Hospitals	0844	54	Insertion of nasopharyngeal airway in primary cleft palate repair. An audit of practice at Alder Hey Children's Hospital – Miss Marnie Fullarton, Aintree University Hospital, Liverpool
085 I	55	Survival following surgery for Oral cancer-The Leeds 30-year experience – Mr Colm Murphy, Leeds Teaching Hospitals NHS Trust	0851	56	Autotransplantation of teeth to the reconstructed alveolus in unilateral cleft lip and palate patients — Miss Deepti Sinha, University Hospital, Leuven
0858	57	An audit of enhanced recovery with integrated care assessment (ERICA) in head and neck cancer surgery  – Dr Ayesha Dalal, Royal Devon and Exeter NHSFT	0858	58	An analysis of speech outcomes in 70 consecutive repairs of sub-mucous cleft palate – Mr John Paul Wells, Welsh Centre for Cleft lip and Palate
0905-091	5	Questions approximately 2 minutes per paper	0905-0915		Questions approximately 2 minutes per paper
0915	59	A pilot model for case-mix adjustment when auditing length of stay after surgery for Head and Neck Cancer — Mr David Tighe, East Kent University Hospitals NHS Foundation Trust	0915	60	Design, Manufacture and testing of a patient specific shape memory expander for unicoronal craniosynostosis  – Mr Will Rodgers, Royal Free Hospital NHS Trust
0922	61	Comparison of two risk adjustment algorithms, (POSSUM and a Artificial Neural Network) in audit of early outcomes after major Head & Neck Surgery  — Mr David Tighe, East Kent University Hospitals NHS Foundation Trust	0922	62	Spring mediated cranioplasty: a patient specific computational model – Mr Will Rodgers, Royal Free Hospital NHS Trust
0929	63	Regional Variations in Head and Neck Reconstruction: An analysis of 2053 patients treated from 3 I units nationwide – Mr Jag Dhanda, Queen Victoria Hospital, East Grinsteadrd	0929	64	Management of scaphocephaly- Glasgow experience  – Mr Moorthy Halsnad, Royal Hospital for Children, Glasgow
0936	65	Genomic analysis to assess disease progression and recurrence in patients with oral squamous carcinoma – a preliminary study – Professor Anastasios Kanatas, Leeds Teaching Hospitals NHS Trust	0936	66	Custom-made facial onlay implants: our experience of 50 consecutive cases – Mr Jonathan Collier, Chelsea & Westminster Hospital, London
0943-095	51	Questions approximately 2 minutes per paper	0943-0951		Questions approximately 2 minutes per paper

1005-1130 SYMPOSIUM HALL I

1030 - 1530

# Academic Oral and Maxillofacial Surgery: opportunities and challenges

1005 Whither Academic Oral & Maxillofacial Surgery: What are the opportunities for clinical research in today's NHS? – Professor Richard Shaw, Professor of Head and Neck Surgery, University of Liverpool

Institute of Prothetists and Maxillofacial Technologist (IMPT) Conference – Hall  $\,5\,$ 

(see IMPT website for full programme and registration details)

Modelling explosive projectiles: from military neck protection to civilian transport infrastructure – Major Johno Breeze, ST7 Registrar,

Queen Elizabeth Hospital, Birmingham







ePosters will be displayed in Hall 3 on touch screen monitors.

They can also be accessed via a dedicated website portal on individual personal devices during and after the meeting (for up to one year).

#### AESTHETIC PI - P2

- PI DIY Fillers Dr Jessica Blanchard, Homerton University Hospital
- P2 Langer's Lines What are they and do they matter? Mr John Murphy, Rotherham General Hospital

#### AUDIT P3 - P38

- P3 When do we decompress cysts and is it an effective treatment tool? A 5 year multicentre retrospective audit Miss Mahim Ali, Worcestershire Royal Hospital
- P4 The Importance of Auditing New Equipment: An Audit on Hybrid MMF Arch bars Dr Roshanak Attwall, Northwick Park Hospital
- P5 An audit on diagnostic value and appropriateness of radiographs attached to general dental practitioner referrals to the oral and maxillofacial unit Mr Damian Broderick, Royal Preston Hospital
- P6 The Clinical Outcomes of Arthrocentesis for the Treatment of Internal Derangements of the Temporomandibular Joint Dr Conor Carroll, Aintree University Hospital NHS Foundation Trust
- P7 A Retrospective Audit to Assess the Efficacy of Delegated Consent Training for Maxillofacial Trauma Dr Conor Carroll, Aintree University Hospital NHS Foundation Trust
- P8 A retrospective audit to review success rates of coronectomies in the management of lower third molars at MidYorkshire HospitalTrust

   Miss Helen Cashman, University Hospital Aintree
- P9 Determining the time from mandible fracture admission to treatment as a marker of clinical care Miss Rhea Chouhan, Queen Elizabeth Hospital Birmingham
- National audit investigating Oral and Maxillofacial Surgery out of hours ward cover senior house officer background, experience and training Dr Zachary Cole-Healy, King's College Dental School
- P11 Impacted maxillary canines: A five year retrospective audit on the outcome of surgical exposure Dr Ciaran Devine, Poole Hospital NHS Foundation Trust
- P12 Temporal artery biopsy...does it really alter management of Temporal Arteritis? Dr Alan Dewar, Victoria Hospital, Fife
- The importance of record keeping and the ward round: A review of practice and protocol for Dental Core Trainees in Oral & Maxillofacial Surgery Dr Rajinder Singh Dodd, Sheffield Teaching Hospitals
- An audit to analyse adherence to IV sedation standards in the Pinderfields General Hospital Oral and Maxillofacial Department Ms Erin Giles, Mid Yorkshire Hospital Trust
- An audit to review data entry of oncology patients onto the Somerset Cancer Register at University Hospital Aintree Dr Mishaal Gill, Aintree University Hospital

- P16 Interval computerised tomographic scanning of the thorax in newly diagnosed head and neck cancer patients with pulmonary nodules at staging - Dr Peter Glen, The University Hospital of Wales PI7 Appropriate assessment of eye observations in the Accident and Emergency department in patients with zygomatic complex / orbital fractures requiring surgical treatment – Miss Claire Graham, North Manchester General Hospital PI8 Appropriate Use of Blood Glucose Investigation for Patients Presenting with Acute Cervicofacial Infections - Mr Mohammad Hussain, Pinderfields General Hospital PI9 Cancellations in Head and Neck (H&N) Elective Surgery – Miss Urooj Iqbal, Northampton General Hospital P20 Audit of 200 consecutive free flaps – Mr Owais Khattak, Aintree University Hospital P21 Admission for cervicofacial infection after exodontia: a data comparison study - Mr Conal Maguire, King's College Hospital P22 Completed Audit Cycle of Antibiotic use in Mandibular Fractures - Mr Chang-Bon Man, Northwick Park Hospital P23 Local service evaluation assessing consent and patient comprehension of lower wisdom teeth removal - Dr Vinay Mistry, York Teaching Hospital NHS Foundation Trust P24 The Appropriateness of Pre-operative Bloods for Patients with Fractured Mandibles – Dr Farnaz Motamedi-Azari, London North West NHS Trust P25 Improving safety and efficacy of the Surgical Ward Round - Dr Kishan Patel, King's College Hospital Trust P26 Monitoring OMFS patients using NEWS: accuracy and the implications of inaccuracy - Dr Sama Ria, Northwick Park Hospital P27 Culture and sensitivity reporting in odontogenic infections: do microbiology swabs change antibiotic prescribing practice? - Dr Jasdeep Singh Saggu, University Hospitals Coventry and Warwickshire NHS Trust P28 Last minute cancellations of planned and elective operations in maxillofacial surgery - a hospital experience - Mr Sunil S Shroff, North MancheFounter General Hospital, Pennine Acute Hospitals P29 Quality of Lateral Cephalometric Radiographs Used for Orthodontic/Orthognathic Surgery Treatment - A Multi-Centre Regional Audit - Miss Sanjeet Singhota, Royal Stoke University Hospital, Newcastle Road, Stoke-On-Trent, ST4 6QG, United Kingdom P30 Patient aftercare and the orthognathic journey at Mid Yorkshire Hospitals Trust: Can we improve it? - Dr Paula Sinnott, Pinderfields General Hospital P31 An objective assessment of OMFS induction courses for junior trainees - Mr Arpan Tahim, UCLH P32 Staging imaging in oral cancer: the clock is ticking – Miss Laura Timms, Manchester Royal Infirmary P33 A service evaluation of surgical tracheostomies in the emergency theatre at University Hospital, Coventry: time for a dedicated tracheostomy team? - Dr Miesha Virdi, University Hospitals Coventry and Warwickshire NHS Trust P34 Diagnostic quality of Labial gland biopsies in the diagnosis of Sjögrens syndrome in EKHUFT – Dr Barinder Virdi, William Harvey Hospital, East Kent Hospitals University NHS FT
- P35 An audit to assess compliance of cleft orthognathic patients against BAOMS/BOS Orthognathic Minimum Dataset Dr Miesha Virdi, Queen Elizabeth Hospital Birmingham
- P36 Coordinating surgical work experience programmes for sixth-form pupils: help or headache? Miss lara Watson, Chelsea & Westminster Hospital
- P37 Subsequent publication of abstracts accepted for BAOMS scientific meetings: 10 years on have we published or perished? Miss Lara Watson, Chelsea & Westminster Hospital
- P38 An audit on two week waits referrals to oral and maxillofacial surgery department at Queen's Hospital (BHRUT), Romford Dr Abdulwahab Zidan, Queen's Hospital, Romford

#### CANCER P39-P64

- P39 Case report: Palatal tongue adhesions nasopharyngeal carcinoma Miss Mahim Ali, Worcestershire Royal Hospital
- P40 Adenoid Cystic Carcinoma of the head and neck a survey of current UK practice Mr Mustansir Alibhai, Queen Victoria Hospital, East Grinstead
- P41 Compliance of CT chest surveillance following oral cancer treatment: An audit of Edinburgh OMFS practice Mrs Nicola Campbell, St John's Hospital, Livingston
- P42 A rare case of tongue base squamous cell carcinoma with bilateral neck dermoid cyst. A case report and literature review Mr Matthew Chung, Queens medical centre, Nottingham
- P43 An unusual case of Lymphoma: Oropharynx like a Squamous Cell Carcinoma, Neck like Tuberculosis, Pathology of Epstein-Barr Virus until the Bitter End Dr Lisa Clarke, Royal Blackburn Hospital

P44 Is it possible to personalize the post-treatment follow-up of patients treated for oral squamous cell carcinoma based on their clinical and pathological risk factors? - Ms Ioan Davies, Bradford Institute of Health Research, Head and Neck Clinical Trials, Bradford Teaching Hospitals NHS Foundation Trust P45 Does tumour size and nodal status predict the accuracy of current imaging modalities in staging head and neck cancer patients? - Dr Oliver Dugena, Nottingham University Hospitals P46 A tale of two audits: Outcomes and trends in free flap reconstruction at Sunderland Royal Hospital - Miss Katharine Dunn, Sunderland Royal Hospital P47 Extra-pulmonary Small Cell Cancer of the Sublingual Gland – Miss Sonam Haria, Queen Victoria Hospital, East Grinstead P48 Is there any change to the recommended minimum depth of tumour invasion in tongue squamous cell carcinoma when the cN0 neck requires elective surgical staging? – Mr Michael Ho, Leeds Teaching Hospitals NHS Trust P49 (In) Appropriateness of referrals on the two week pathway? - Dr Sarah Jadun, University Hospital South Manchester P50 Synchronous primary squamous cell carcinomas in the upper aerodigestive tract with differing histological features and metastatic spread: A case report – Dr Aiysha Kanji, Norfolk and Norwich University Hospital P5 I Pseudoaneurysm of the lingual artery - a case series - Miss Hana Kennedy, Royal London Hospital P52 A one year audit of Lymph Node Yield in Neck Dissections at Luton & Dunstable Hospital – Mr Chang-Bon Man, Luton & Dunstable University Hospital P53 The reliability of radiological staging of head and neck cancer patients – Mr Peter McAllister, NHS Lothian P54 A comparison of CPEX testing, and ACE-27 score as a pre-operative prognostic indicator of post-operative complications, and length of hospital stay - Miss Stephanie Milne, Hull Royal Infirmary P55 How do delays in treatment affect patient prognosis in head and neck cancer? - Dr Hussein Mohamedbhai, University College Hospital P56 How does tracheostomy affect length of hospital stay in head and neck cancer? - Dr Hussein Mohamedbhai, University College Hospital P57 Spindle cell sarcoma - a rare cause of a lump in the lower lip - Mr Liam Monaghan, Royal Albert Edward Infirmary / Central Manchester Foundation Trust P58 Use of Integra® dermal substitute in reconstruction after ablative surgery of recurrent squamous cell carcinoma of the scalp - a case report – Dr Shadaab Mumtaz, Homerton University Hospital NHS Foundation Trust P59 A review of outcomes of Major Head and Neck Surgery in patients over 80 years between 1997-2016 in East Kent - Dr Jitesh Patel, William Harvey Hospital P60 Comparison of surgical anastomosis time between free-flaps utilised in head and neck reconstruction - Mr Karl Payne, Worcestershire Royal Hospital

A rare diagnosis of a rapidly developing mandibular swelling in a 3-year old - Dr Jaya Pindoria, Bristol Dental Hospital

Approach to suspected malignant neck mass: The Aberdeen protocol - Mr Arshad Siddiqui, St. Johns Hospital, Livingston

Malignant Rhabdoid Tumour of the Tongue: A Case Report and Review of the Literature - Dr Gauri Vithlani, Royal Free London

Complete spontaneous regression of a metastatic melanoma of the mandible – A case report and Follow up Recommendations

CLEFT P65

P61 P62

P63

P64

P65 The Central Lip Flap Revisited – Mr Oliver Mitchell, Salisbury District Hospital

#### CRANIOFACIAL P66-P72

- P66 A Case Report: Craniofacial Fasciitis Extracranial Presentation Dr Sarah Ainscough, York Hospital
- P67 The History of Cranioplasty Mr Jasdeep Brar, King's College London

- Mr Juergen Schlabe, King's College Hospital

- P68 Multisuture Craniosynostosis and Papilloedema in a Child with Pycnodysostosis. A Rare Case Report Ms Louise Dunphy, Department of Cleft and Craniofacial Surgery, The John Radcliffe Hospital, Oxford
- P69 Trimethylaminuria "Fish Odour Syndrome" in a Toddler with Metopic Synostosis Ms Louise Dunphy, Department of Cleft and Craniofacial Surgery, The John Radcliffe Hospital, Oxford

- P70 The Maxillofacial Considerations for Patients with Cerebrocostomandibular Syndrome Mr Othman Hameed, Great Ormond Street Hospital
- P71 The staged approach to the treatment of patients with cleidocranial dysplasia: A case series Dr Dipesh Patel, Guy's Hospital
- P72 Transcranial resection of nasal dermoids- Our experience from Glasgow Craniofacial Unit Mr Arshad Siddiqui, Royal Hospital for Children, Queen Elizabeth University Hospital Glasgow

#### DENTO ALVEOLAR P73 - P93

- P73 The surgical and anaesthetic management of severe dento-facial infections (DFI) a prospective study Mr Conor Bowe, St Richards Hospital Chichester
- P74 A study of over 700 patients with incision and drainage at King's College Hospital A 5 year retrospective study Mr David Chapireau, King's College Hospital
- P75 Life threatening complications of coronectomies Mr David Chapireau, King's College Hospital
- P76 Treatment and recurrence of Keratocystic Odontogenic tumours in Leeds General Infirmary: A study of 76 cases Dr Michael Davies, Leeds General Infirmary
- P77 Role of juxta apical radiolucency (JAR), the 'new' radiological sign in assessment of risk of inferior alveolar nerve injury with lower third molar removal Mr Ciro Gilvetti, Queen Victoria Hospital
- P78 Use of customised Molloplast-B decompression stents in odontogenic cysts in two paediatric cases Miss Clare Grant, The Royal London Hospital
- P79 A review of the implementation in general dental practice of the 2015 update to NICE antibiotics prophylaxis guidelines for patients at risk of infective endocarditis Mr Neil Horisk, Pinderfields Hospital Wakefield
- P80 Apicectomy Historical or Still Relevant? Dr Sarah Jadun, University Hospital South Manchester
- P81 To marsupialise or not to marsupialise? : A case series Dr Sandeep Joshi, Eastman Dental Hospital
- P82 Actinomycotic Osteomyelitis of the Mandible: A Rare Case Report Dr Katy Martin, Luton and Dunstable University Hospital
- P83 The frontline management of postoperative haemorrhage following dentoalveolar surgery: an audit Miss Katy Martin, Luton and Dunstable University Hospital
- P84 Patients on new oral anticoagulant drugs Dr Sweta Mehta, Oxford University Hospitals NHS Foundation Trust
- P85 The novel use of dental suction tubing in the decompression of large dental cysts Dr Rachel Otukoya, Shrewsbury and Telford Hospitals NHS Trust
- P86 A retrospective analysis of dentoalevolar cases of general anaesthesia at Croydon University Hospital Dr Jalpa Patel, Barnet and Chase Farm
- P87 The use of dental alert cards for 'at risk' MRONJ patients Dr Dipesh Patel, Guy's Hospital
- P88 To coronectomy or not to coronectomy: that is the question Miss Joanne Peat, HMS Neptune Dental Centre, HMNB Clyde
- P89 Regional survey of dental cervicofacial infections Mr Andrew Power, Leeds General Infirmary
- P90 Use of videos as part of the consenting process for Minor Oral Surgery procedures Patient perspectives Dr Sama Ria, Northwick Park Hospital
- P91 Paediatric Dental infections and Safeguarding a potential link to detect children at risk? Mr Juergen Schlabe, King's College Hospital
- P92 Which Teeth Need Extracting? An Assessment of the Frequency of Amendments to Referrals for Dento-Alveolar Surgery Dr James Shuttleworth, Kettering General Hospital
- P93 Should we re-think the OMFS antimicrobial management for orofacial infections? lessons learnt from acute medicine Dr Sangeetha Thomas, King's College Hospital

#### FACIAL SKIN CANCER - P94 - P110

- P94 Healing by secondary intention for head and neck skin lesions patient survey and case series Dr Sarah Ali, Homerton University Hospital
- P95 Pleomorphic Dermal Sarcoma A clinicopathologic study of 19 cases Mr Conor Bowe, St Richards Hospital, Chichester
- P96 What do patients say about facial skin cancer surgery? Analysis of aspects of quality using a new tool to measure patient reported experience and outcome in the Surgical Management of Non-Melanoma Skin Cancer of the Head and Neck (NMSC) Ms Aisling Cant, Torbay and South Devon NHS Foundation Trust



- Are simple pressure dressings effective in controlling post operative bleeding in skin cancer surgery in patients on ordi anticoagulants

   Mr Siddharth Gowrishankar, Northampton General Hospital
- P99 Comparison of Rivaroxaban vs Warfarin and their relative risk of post op bleeding in skin cancer surgery Mr Siddharth Gowrishankar,
  Northampton General Hospital
- P100 Split Skin Graft Donor Site Diathermy: A Novel Technique Dr Adam Holden, Gloucestershire Royal Hospitals
- P101 Staged excision of malignant skin tumours in the head and neck an alternative to Mohs surgery? Mr Paul Lugaric, Rotherham General Hospital
- P102 The effectiveness of the cellutome epidermal harvesting system should we change our clinical practice? Ms Nicola Mahon, Worcester Royal Hospital
- P103 Nasalis myocutaneous island pedicle flap for nasal reconstruction a case series Ms Nicola Mahon, Worcester Royal Hospital
- Adjuvant radiotherapy to a scalp wound reconstructed with Integra & split thickness skin graft: foolhardy or wise addition to treatment options of large skin defects? Dr Jaimini Mehta, Bedford Hospital
- P105 An investigation of patient recorded outcomes following nasal reconstruction with paramedian forehead flaps Dr Asfa Mughal, Arrowe Park Hospital
- P106 NHS Fife Cutaneous Squamous Cell Carcinoma Distribution and Rates A Body Map Dr Susan Murray, Victoria Hospital, Kirkcaldy, Fife
- P107 Survey on the use of dermoscopy in for the management of skin lesions in Oral & Maxillofacial Surgery a NICE reminder Miss Hira Nazir, Aintree University Hospital, Liverpool
- P108 SCC arising at the edge of resected Integra; positive margin or purple herring? Mr Alan Parbhoo, Beds, Herts & Bucks OMFS Network
- P109 Wolfe Graft: Monitoring Success Dr Matthew Proctor, Sunderland Royal Hospital
- P110 Completeness of Basal Cell Carcinoma excisions in an Oral and Maxillofacial Surgery department Mr Christopher Wright, Altnagelvin Area Hospital

### HEAD AND NECK RECONSTRUCTION P111-P124

- PIII Enhanced Recovery in Head and Neck Patients an early experience Mr Mustansir Alibhai, Queen Victoria Hospital, East Grinstead
- P112 Can Cardiopulmonary Exercise Testing (CPET) predict post operative complications and flap failure for patients undergoing resection for a head and neck malignancy with microvascular free flap/tissue reconstruction Mr Damian Broderick, Royal Preston
- P113 The development of 3D planning for Midface reconstruction Mr Mohamed Elsapagh, University of Birmingham
- P114 Customised fibular cradle plate: a new concept in mandibular reconstruction; optimising bony height, lower border contour and pedicle length Mr Alexander Goodson, Wales Deanery
- P115 A Lifeboat in Stormy Seas: A Vein Graft of Last Resort Mr James Higginson, Queen Elizabeth Hospital Birmingham
- P116 Diffuse heterotopic calcification of fibula flap a previously unreported case Mr Paul Lugaric, Rotherham General Hospital
- P117 Early oral intake and length of stay following free flap reconstruction of the oral cavity Mr Barry Main, Gloucestershire Royal Hospitals
- P118 A Maxillofacial Surgeon and Trainee's Perspective of the Medial Sural Artery Perforator Flap Mr Nikhil Maini, Queen Victoria Hospital, East Grinstead
- P119 10 year audit of Head and Neck reconstructions at the Luton & Dunstable University Hospital: From a District General Hospital to the Regional Maxillofacial Centre What have we learnt? Mr Chang-Bon Man, Luton & Dunstable University Hospital
- P120 Predictors of unplanned returns to the operating theatre following major head and neck surgery with free flap reconstruction Mr Donal McAuley, Queen Elizabeth University Hospital, Glasgow
- P121 Use of colour flow Doppler in locating the optimum donor site for perforator free flap reconstruction Mr Darpan Mehta, Sunderland Royal Hospital
- P122 The Cardiovascular monitoring and Vasopressor use in Head & Neck microvascular flap reconstruction Mr Sumeet Raj, Aberdeen Royal Infirmary
- P123 You're never too old for a free flap Miss Francine Ryba, St George's Hospital
- P124 Lateral Arm Flap in Paediatric Reconstruction Dr Drazsen Vuity, Queen Elizabeth University Hospital, Oral and Maxillofacial Surgery Department

<u>stryker</u>

#### IMPLANTS P125-P129

- P125 Brainlab-augmented placement of zygomatic implants for retention of nasal prosthesis immediately following rhinectomy Mr Alexander Goodson, Wales Deanery
- P126 Novel anti-reflection surface coating of scanbodies: an in vitro study Dr Ole Jung, University Medical Center Hamburg-Eppendorf,
  Department of Oral and Maxillofacial Surgery
- P127 Floor of Mouth Haematoma following Dental Implant: A Case Report Miss Catherine Law, Queen Victoria Hospital, East Grinstead
- P128 White ceramized implants and abutments to optimize the aesthetic outcome and improvement of hard and soft tissue management: an in vitrostudy – Professor Ralf Smeets, University Medical Center Hamburg-Eppendorf; Department of Oral and Maxillofacial Surgery
- P129 Success of dental implants in head and neck cancer patients: does radiotherapy affect success? Dr Claire Wilson, Torbay Hospital

#### MAXILLOFACIAL TRAUMA PL30 - PL78

- P130 Management of Dento-Alveolar trauma in A&E Dr Zahra Al Asaadi, Southampton General Hospital
- P131 Successful management of a gun shot wound to the mandibular condyle by removal of the condylar head with no hard tissue reconstruction Lessons for blunt trauma management? Miss Sana Ali, Barts Health NHS Trust
- P132 To scan or not to scan a service improvement project for CT in facial trauma Mr James R Allison, Sunderland Royal Hospital
- P133 Delayed Presentation of White Eye Blowout Injuries; an Ongoing Maxillofacial Educational Need A Case Series and Review of Timing of Management Miss Ishita Basu, Northwick Park Hospital
- P134 Management of Complex Soft Tissue Injury Miss Eleanor Bowden, Aintree University Hospital
- P135 The Difficult Arch Mr Duncan F Campbell, St John's Hospital, Livingston
- P136 Oral Mucosal Trauma related to the use of Ecstasy (3,4-methylenedioxy-methamphetamine) A Case Report Dr Aisling Cant, Torbay and South Devon NHS Trust
- P137 Virtual Trauma Clinic: A Novel Platform to Enhance Patient Care and Educational Value of Maxillofacial Trauma Cases Dr Simran Chana, Innovation Fellow, NHS England
- P138 Post-operative, external, ultrasonic bone stimulation: preliminary experiences with mandibular healing Mr Jonathan Collier, Chelsea & Westminster Hospital
- P139 Systematic review of the prevalence of maxillofacial injuries sustained in Gaelic Games over 35 years Dr Rebecca Courtney, University Hospital Galway
- P140 Surgical management of condylar fracture: A trainee friendly approach Dr Miriam Crowley, St John's Hospital, Livingston
- P141 Improving the ability of Casualty doctors to identify fractures of the orbit Dr Jonathan Dennis, Queen's Medical Centre
- P142 Improving the ability of Casualty doctors to identify mandibular fractures Dr Jonathan Dennis, Queen's Medical Centre
- P143 A new trend in mandibular fracture epidemiology in Scotland Miss Laura Feeney, Ninewells Hospital
- P144 A 10-year retrospective review of Maxillofacial trauma in Prisoners The East Grinstead experience Mr Montey Garg, Queen Victoria Hospital, East Grinstead
- P145 Isolated posterior wall of frontal sinus fracture A case report and review of literature Mr Montey Garg, Queen Victoria Hospital, East Grinstead
- P146 A retrospective review of animal and insect bites in the Oral and Maxillofacial region Mr Montey Garg, Queen Victoria Hospital, East Grinstead
- P147 Paediatric Maxillofacial lacerations and Marginal Mandibular Nerve (MMN) weakness Mr Montey Garg, Queen Victoria Hospital, East Grinstead
- P148 Case series of 132 patients with orbital floor fractures via a "sutureless" transconjunctival approach Miss Alexandra Green, Northwick Park
- P149 Cricket Related Maxillofacial Fractures Dr Othman Hameed, Barts Health
- P150 A new trend in midface fracture epidemiology in Scotland Mr Cameron Herbert, Aberdeen Royal Infirmary / University of Aberdeen
- P151 SIMD and Duration of admission in Hospital following Midface & Mandibular Trauma in Scotland Miss Eilidh Herbert, Ninewells Hospital
- P152 Post-Traumatic Zygomatic Osteotomies: An Evolutionary Journey to State Of The Art 3D Planning and Reconstruction Mr Jonathan Hulbert,
  Prince Charles Hospital

P153 Mediastinal emphysema from a mid facial fracture – Dr Sandeep lyer, Leeds Teaching Hospitals NHS Trust P154 Can we use social media to educate patients? - Miss Shaira Kassam, Northwick Park P155 The characteristics of facial injuries presenting to The Oral and Maxillofacial Department at The University Hospital of Wales. What has changed? - Dr Ross Paul Lewis, University Hospital of Wales P156 Imaging of Mandibular Trauma - Dr Helena Loynes, University Hospital of South Manchester P157 Management of Invasive Group A Streptococcal Oro-facial infections following Minor Facial Trauma in Two Children - Dr Marwa Maarouf, The Royal Wolverhampton NHS Trust P158 Outcomes on implementing an emergency daytime theatre for OMFS at Mid-Essex oral and facial multidisciplinary network - Mr Khemanand Maharaj, Mid-Essex Hospital NHS Trust P159 Overcoming the nasomaxillary defect in a healed midface fracture - a case report - Ms Nicola Mahon, Worcester Royal Hospital P160 Endoscopic approach to post traumatic isolated frontal bone deformities - Mr Donal McAuley, Queen Elizabeth University Hospital, Glasgow PI6 Does a scoring system for paediatric facial lacerations predict management? - Mr Alasdair McKechnie, University of Leeds P162 Management of Facial Trauma in the Prisoner Population - Mr Oliver Mitchell, Salisbury District Hospital P163 Should Lateral Canthotomy be Taught on the Advance Trauma Life Support (ATLS) Course? - Dr Farnaz Motamedi-Azari, London North West NHS Trust P164 A rare case of isolated bilateral orbital floor fractures - Our experience - Mr John Murphy, Rotherham General Hospital P165 Management of fractures of the atrophic edentulous mandible: is there a place for "old-fashioned" techniques? – Mr Prady Naredla, University Hospital Coventry P166 Modified Zimmer finger splint revisited - Mr Pavan Padaki, North Manchester General Hospital P167 Clinical recording of a minimal dataset to enable accurate comparisons of outcomes from isolated mandibular condyle fractures - Miss Yatisha Patel, Queen Elizabeth Hospital, University Hospitals Birmingham P168 Airway Considerations in Markedly Displaced Mandibular Fractures; Two Case Reports - Dr Alexander Rickart, Royal Free London NHS Foundation Trust P169 Maxillofacial injuries in Gaelic Games: A review of insurance injury claims of 2007-2015 - Mr Paul F Sexton, Galway University Hospital P170 Dental injuries in Gaelic Games: A review of insurance injury claims of 2007-2015 - Mr Paul F Sexton, Galway University Hospital PI7I Management of mandibular fracture in a one-year-old child: A case report - Mr Rabindra Singh, University Hospital Southampton P172 Can we rely on emergency department radiographic reports alone to identify maxillofacial trauma patients requiring operative intervention? The Glasgow Experience - Mr Peter Steele, Queen Elizabeth University Hospital, Glasgow P173 A Case Report: Eye in the Sinus - Acute and Long Term Reconstructive Management of an Avulsed Globe following Blunt Trauma - Dr Lydia Thom, Hull Royal Infirmary P174 Case Report: Household Chores: Hazardous to Health? - Mr James Thomas, James Cook University Hospital, Middlesbrough P175 Diplopia and the DVLA - Our responsibility - Miss Laura Timms, Manchester Royal Infirmary Can Health Tracking Apps Spur Risk-Taking Behaviour? A 2-Year Retrospective Review of Strava Related Cycling Injuries Within North-West P176 London - Dr Aamir Vaghela, Northwick Park Hospital P177 Management of facial trauma in adults in the Libyan war, our experience - Mr Abdulhakim Zaggut, Royal London Hospital P178 Management of facial trauma in children in the Libyan war, our experience - Mr Abdulhakim Zaggut, Royal London Hospital

#### MISCELLANEOUS P179 - P224

- Miss Reem Ali, Ninewells Hospital

P179	'I'm Not a Dentist!' - Presentation and Management of Dental Conditions in A&E – Dr Zahra Al Asaadi, Southampton General Hospital
P180	The Usefulness of a "Pre-op Huddle" - An Audit of Issues Identified from a Preoperative Surgical Form – Miss Sally Al-Ali, Countess of Chester
P181	Benign Cylindroma – Dr Sarah Ali, Homerton University Hospital
P182	A Review of Treatment Outcomes for Patients Receiving Intra-masseteric Botulinum Toxin-A for the Management of Facial Myofascial Pain  — Miss Reem Ali, Ninewells Hospital
P183	Surgical Simulation Training in Patient Specific Mandibular Reconstruction: A pilot training model for Oral and Maxillofacial Surgery Trainees

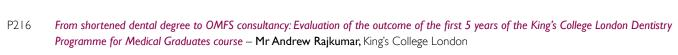
- P184 Body modification within the head and neck Dr Rakhee Budhdeo, Luton and Dunstable Hospital
- P185 Is OMFS in Northampton General Hospital providing a seven days service? Miss Marta Cabral, Northampton General Hospital
- P186 The use of Lidocaine, Adrenaline and Tetracaine (LAT) gel in the treatment of paediatric facial lacerations in a single Maxillofacial Unit

   Miss Marta Cabral, Northampton General Hospital
- P187 Accident and Emergency referrals to OMFS in Northampton General Hospital: Are we getting busier? Miss Marta Cabral, Northampton General Hospital
- P188 Parathyroid surgery within an OMFS department: Indications and changes in service provision over a 10 year period Mr Benjamin Collard,
  Torbay and South Devon NHS Foundation Trust
- P189 Supporting second degree students. Are we doing enough? An update from one year on Dr Jonathan Dennis, Queen's Medical Centre
- P190 Surgical Followership Know Your Style Miss Marnie Fullarton, Aintree University Hospital
- P191 A Case Report of Surgical Management of An Ectopic Mandibular Third Molar The Importance of Lateral Thinking Dr Mishaal Gill, Aintree University Hospital
- P192 Missing out on the money: An audit of clinical coding in maxillofacial surgery Mr Jahrad Haq, St George's Hospital, London
- P193 HIV and the Oral and Maxillofacial Surgeon Mr Alexander Hills, William Harvey Hospital, Kent
- P194 Bony Hard Neck lumps a review Mr Nabeel Ilyas, Queen Alexandra Hospital, Portsmouth
- P195 Does your face fit? Facial morphology as a predictor of success in UK & US general elections Mr Shofiq Islam, East Midlands Deanery
- P196 Tip Sparing Tongue Necrosis: A Case Report Dr lan Jenkyn, University Hospital Southampton
- P197 Uncommon cause of progressive proptosis in a paediatric patient Mr Predrag Jeremic, Manchester Royal Infirmary
- P198 Developing a European-wide smoking cessation e-learning tool for healthcare professionals Mr Ross Keat, Birmingham Community Healthcare NHS Foundation Trust
- P199 How has the new junior doctor contract changed opinions on oral and maxillofacial training amongst current and prospective trainees?

   Mr David Laraway, University Hospital Aintree
- P200 Comparison Between The UK Oral Surgery Specialist Held By The GDC 2016 and 2017 Mr Patrick Magennis, Aintree University Hospital
- P201 In 2017 Oral & Maxillofacial Surgery (OMFS) trainees and consultants reverse the previous trend of letting their dental registration lapse

   Mr Patrick Magennis, Aintree University Hospital
- P202 Oral and Maxillofacial Surgery (OMFS) Trainees Their Training Rotations and Their Consultant Appointments Do they stay or do they go?

   Mr Patrick Magennis, Aintree University Hospital
- P203 A Review of OMFS Training of European Nations Whose Specialists Have Automatic Entry Onto the UK OMFS Specialist List Mr Patrick Magennis, Aintree University Hospital
- P204 Pilot of Formative MCQ for Trainees Aiming for and currently in OMFS Training A useful tool for education and ranking Mr Patrick Magennis,
  Aintree University Hospital
- P205 Utilisation of CBCT in Maxillofacial Department of Leicester Royal Infirmary Hospital Mr Antonios Mantevas, Leicester Royal Infirmary
- P206 Dentist on the Ward Should Dental Core Trainees cover Night Time On Call Duties? Miss Katy Martin, Luton and Dunstable University Hospital
- P207 Learning from disaster: Creating the conditions for safety improvement using peer review as a catalyst for change Mr Paul McArdle, Plymouth Hospitals NHS Trust
- P208 The Use and Application of Lasers in Oral and Maxillofacial Surgery Mr Oliver Mitchell, Salisbury District Hospital
- P209 Maxfacts the working of a novel comprehensive online resource Mr David Mitchell, Calderdale & Huddersfield NHS Foundation Trust
- P210 Is PAR scoring an acceptable method of measuring outcomes for orthodontically treated hypodontia patients? Miss Charlotte Molyneaux, Salisbury NHS Foundation Trust
- P211 Glomus tumour presenting in the upper lip- a case report Mr Liam Monaghan, Royal Albert Edward Infirmary / Central Manchester Foundation Trust
- P212 Nasal Septal Abscess An Unusual Complication Arising from an Odontogenic Infection in a 10-Year-Old Dr Susan Murray, Aberdeen Royal Infirmary
- P213 What is posterior tongue tie? Miss Danai Nyoni, Southend
- P214 Tongue Tie- is it related to Gastrointestinal Problems? Miss Danai Nyoni, Southend Hospital
- P215 Thyroidectomy in the treatment of thyroid disease: A review of the indications for surgery and pathologies identified in 340 patients Mr Janak Patel, Torbay and South Devon NHS Foundation Trust



- P217 Indicative Numbers for Maxillofacial Training in the UK Are we at Par? Mr Sajid Sainuddin, University Hospital of South Manchester
- P218 Selective venous sampling as a primary investigation prior to parathyroid surgery Mr Rupert Scott, Derriford Hospital
- P219 Bilateral symmetrical lipomatosis in MERRF Syndrome: A case report and review of the literaturer Mayank Shastri, Queen Victoria Hospital, East Grinstead
- P220 The life and contributions of Professor Henry Percy Pickerill Miss Deepti Sinha, University Hospitals Leuven
- P221 Inspiring a career in OMFS a medical student's experience of cadaveric head dissection Mr Harry Spiers, St George's, University of London
- P222 Quality improving the provision of the division of ankyloglossia for infants with breast feeding difficulties Dr Neil Tanna, Northampton General Hospital
- P223 A new website for communication and collaboration between OMFS fellows in training (FiTs) Mr John Paul Wells, Morriston Hospital, Swansea
- P224 Turning your handover sheet into a maxillofacial database. Facilitating audit, research and revalidation Mr John Paul Wells, Morriston Hospital, Swansea

#### ORAL MEDICINE/PATHOLOGY P225-P245

- P225 A case of oral Kaposi's sarcoma in a patient with undiagnosed HIV - Miss Christine Causey, Kettering General Hospital P226 Kimura's Disease as an Unusual Presentation of Bilateral Cervical Lymphadenopathy: Our management and a review of the literature - Mr Rohit Chandegra, University Hospital Coventry and Warwickshire P227 Trauma, Infection and the Immunocompromised Patient - A vicious triad causing a destructive oro-facial lesion - Mr Montey Garg, Queen Victoria Hospital, East Grinstead P228 Low level laser therapy in oral graft-versus-host Disease: A case report - Mr Daniel Gillway, Barts Health NHS Trust P229 Mandibular Tuberculosis Mimicking Squamous Cell Carcinoma – Dr Sandra Girgis, Homerton University Hospital NHS Foundation Trust P230 Granulomatosis with polyangiitis presenting as submandibular gland necrosis and sepsis - Dr Peter Glen, The University Hospital of Wales P231 Inotrope-induced necrosis of facial skin and oral mucosa - a rare occurrence - Dr Sima Jannati, Royal London Hospital P232 A Study of Clinical-pathological Agreement of Intra-oral lesions in the Maxillofacial Department - Mr Ahmed Jebril, Queen's Medical Centre P233 A Case Report of recurring Traumatic Ulcerative Granuloma with Stromal Eosinophilia (TUGSE) in a 6-year-Old Child - Miss Laura Johnston, Homerton University Hospital P234 Foreign body reaction to Alvogyl – Mr Sandeep Joshi, Eastman Dental Hospital P235 Osteomyelitis of the Head and Neck - Mr Abhishek Kalia, Kings's College Hospital P236 A rare mandibular presentation in multiple myeloma - Mr Grigore Mihalache, Shrewsbury and Telford Hospitals NHS Trust P237 Intravascular papillary endothelial hyperplasia of oral the cavity - uncommon or undiagnosed? - Dr Shadaab Mumtaz, Homerton University Hospital NHS Foundation Trust P238 A rapidly expansive recurrent fibroepithelial polyp of the anterior maxillary gingiva - a case report - Dr Shadaab Mumtaz, Homerton University Hospital NHS Foundation Trust
- P239 A Case report on the diagnosis and management of florid cemento-osseous dysplasia with cystic degeneration over 14 years Dr Jitesh Patel, William Harvey Hospital
- P240 A service evaluation of post-operative biopsy complications and patient information leaflets (PIL) in the Oral Medicine Department at Guy's Hospital Dr Risha Sanghvi, Guy's and St Thomas' NHS Trust
- P241 An unusual presentation of a common oral condition: A case report of oral lichen planus Dr Risha Sanghvi, Guy's and St Thomas' NHS Trust
- P242 Gardners Syndrome: An overview and Case report Mr Matthew Smith, University Hospital South Manchester
- P243 Case report: A Previously Missed Diagnosis of Amyloidosis Dr Hazel Taylor, Guy's Hospital
- P244 Metastasising Pleomorphic Adenoma: A rare case report of a pleomorphic salivary adenoma with synchronous cervical lymph node metastases Miss Melanie Watson, St John's Hospital, Livingston, Scotland
- P245 Plasma Cell Gingivitis Does it still exist? Mr Joe White, Wythenshawe Hospital

#### ORTHOGNATHIC P246-P264

P246 Virtual Orthognathic Planning Using the TruMatch® System: our Experience of 27 cases - Mr William Allen, Aintree University Hospital P247 Patient satisfaction following orthognathic surgery - Mr Sankar Ananth, Morriston Hospital, Swansea P248 An Audit Investigating BMI and the Prevalence of Obesity in Orthognathic Patients: Are we putting patients at risk? - Miss Sarah Baughan, Royal Derby Hospital P249 Results of the National Facial, Oral and Oculoplastic Research Centre (NFORC) assessment of patients undergoing orthognathic surgery - Miss Holly Boyes, St George's Hospital P250 A 12 year retrospective review of Orthognathic Surgery at Northwick Park Hospital (2004-2016) - Miss Soudeh Chegini, Northwick Park Hospital P251 Day Case Bilateral Sagittal Split Osteotomies (BSSO): an audit and review of clinical practice at the Royal Gwent Hospital, Newport - Dr Laurie Davies, Royal Gwent Hospital P252 Orthognathic Surgery in the Older patient - are the complications higher? - Miss Barbara Gerber, Oxford University Hospitals NHS Foundation Trust P253 Splintless Orthognathic Surgery using Virtual Planning and Patient Specific Printed Titanium Cutting Guides and Osteosynthesis Plates: A case report and review of the technology - Miss Kate Howson, Aintree University Hospitals P254 Social Return On Investment (SROI) methodology applied to patients following orthognathic surgery - Mr Greg Knepil, Gloucester Hospitals **NHS Trust** P255 The potential scarring following use of a transbuccal trocar during orthognathic surgery - Dr Hannah Linnard, Queen Victoria Hospital P256 Haemolacria a rare complication of Lefort I surgery – Mr Ramachandra Madattigowda, Northwick Park Hospital, London P257 What do patients want to know before orthognathic surgery? A mixed method qualitative needs assessment - Ms Jaina Patel, Queen Elizabeth Hospital Birmingham P258 Changes to the Nasopharyngeal and Oropharyngeal Spaces After Isolated Maxillary Advancement - Miss Lisa Rennie, Queen Victoria Hospital, East Grinstead P259 A 12 year retrospective review of Outcomes in Orthogonathic Surgery (2004-2016) - Miss Neha Shah, Northwick Park Hospital P260 Prevalence of Infections Following Orthogonathic Surgery at Mid-Yorkshire Hospitals Trust and risk factors contributing to this - Dr Paula Sinnott, Pinderfields General Hospital P261 Is it justifiable to admit Orthognathic surgical patients for less than 23 hours? A single surgeon's experience - Dr Paula Sinnott, Pinderfields General Hospital P262 An Audit of Postoperative Complications following Orthognathic surgery at Mid-Yorkshire Hospitals Trust - Dr Paula Sinnott, Pinderfields General Hospital P263 3D orthognathic surgery protocol evaluation - Mr Stefano Stea, Maria Cecilia Hospital, Cotignola (RA), Italy P264 The impact of fixation method selection on neurosensory disturbance following bilateral sagittal split osteotomy - Dr Naren Thanabalan, University Hospitals Coventry and Warwickshire NHS Trust

# **QUALITY OF LIFE P265-P274**

P265

P265	Differences in health related quality of life in T1NO oral squamous cell Carcinoma: Selective neck dissection compared to wait and watch – Miss Sally Al-Ali, Aintree University Hospital
P266	Evaluating an NHS service provided for facial palsy patients measuring quality of life, facial attractiveness and patient satisfaction – Mr Omar Alimazighi, Royal Hallamshire hospital
P267	Exploring the relationship between Resilience and Quality of Life in Head and Neck cancer patients – Mr George Clarke, University Hospital Southampton
P268	Long-term clinical outcomes of extra-oral (non-dental) osseointegrated implants following ablative surgery for orofacial neoplasia – Mr Jonathan Collier, Chelsea & Westminster Hospital
P269	Awake emergency tracheostomy - Is it an ethical treatment modality for end of life patients? – Dr Sandra Girgis, Homerton University Hospital NHS Foundation Trust



- P270 Modified Tie Over technique for lingual sulcoplasty - Mr George Markose, Pennine Acute NHS Trust
- P271 An update on the use of the Pre-treatment Patient Concerns Inventory (PCI) in a tertiary centre – Mrs Stephanie Milne, Leeds Teaching Hospitals NHS Trust
- P272 Ternary graphs - a new interactive approach to self-assessment - Mr David Mitchell, Calderdale & Huddersfield NHS Foundation Trust
- P273 Patient experience of flap monitoring following free flap surgery for oral cancer reconstruction - Miss Hira Nazir, Aintree University Hospital,
- P274 The development of a searchable database (HaNDLE-on-QoL) on quality of life in head and neck cancer – Mr Robert Wotherspoon, Leeds Teaching Hospitals NHS Trust

#### RESEARCH P275-P286

- P275 Workforce planning in Oral & Maxillofacial surgery - Mr Mohammed Bajalan, King's College London, Dental Institute
- P276 Undergraduate medical and dental student awareness of oral cancer and referral pathways - Mr Jasdeep Brar, King's College London
- Exploring The Learning Needs of Dental Core Trainees (DCTs) in Oral & Maxillofacial Surgery: A National Trainee Survey Miss Emma Brown, P277 Prince Charles Hospital, Merthyr Tydfil
- P278 How new NICE guidelines will impact service provision in patients treated for early oral cavity squamous cell carcinoma - a ten-year single centre retrospective review – Mr Ioan Davies, St Georges University Hospitals
- P279 What factors influence the surgical time of wisdom teeth extractions under General Anaesthetic? - Dr Oliver Dugena, University Hospital,
- P280 Run-through OMFS training at STI versus conventional Core Surgical Training (CST) - Mr Montey Garg, Queen Victoria Hospital, East Grinstead
- P281 Inpatient management of cervicofacial infection: A multicentre UK-wide snapshot audit of current maxillofacial practice - Ms Anusha Hennedige, Central Manchester Foundation Trust
- P282 A Review into the utilisation of the 2-week-waiting oncology pathway for intra-oral lesions in the Maxillofacial Surgery Department - Mr Ahmed Jebril, Queen's Medical Centre, Nottingham
- P283 Inpatient management of cervicofacial infection: a multicentre uk-wide snapshot audit of current maxillofacial practice - Mr Christopher McDonald, Aintree University Hospital
- P284 Changing OSCE stations at lunchtime during all day postgraduate surgery examinations improves examiner morale and stress - Mr Duncan Scrimgeour, University of Aberdeen and Aberdeen Royal Infirmary
- P285 Resorbable magnesium implants for the individual reconstruction of bony defects in the head and neck area - an in vitro evaluation - Professor Ralf Smeets, University Medical Center Hamburg-Eppendorf; Department of Oral and Maxillofacial Surgery
- P286 3D printing of mandibular condyle anatomical models using low cost fused deposition modelling - Dr Subegh Srao, Boroughbridge Dental Centre/York Scheme

#### P287 – P293 SALIVARY GLANDS

- P287 Recurrent pleomorphic salivary adenoma in submandibular gland – Dr Sarah Ali, Homerton University Hospital
- P288 Sporting Injuries - An Unusual Case Traumatic Schwannoma presenting on the upper lip of a professional footballer - A Case Report - Dr Mohamed Hania, Leeds General Infirmary
- P289 Floor of Mouth Swelling - A rare case report: Epidermoid cyst presenting in the floor of the mouth - Dr Mohamed Hania, Leeds General Infirmary
- P290 Sialoendoscope assisted late repair of a traumatic transection of Stensen's duct - Mr Chang-Bon Man, Luton & Dunstable University Hospital
- P291 An unusual cause of a parotid mass; Osteomyelitis and sequestra of the mandibular ramus secondary to recurrent pericoronitis – Mr Chang-Bon Man, Luton & Dunstable University Hospital
- P292 A Rare Case of Secretory IgA Deficiency causing Chronic Sialadenitis – Dr Farnaz Motamedi-Azari, Guy's and St Thomas'
- P293 Mucus Extravasation cyst as a complication of lingual frenectomy - Ms Susan Stokes, Oxford University Hospital



# TEMPORO MANDIBULAR JOINT (TMJ) P294 - P307

- P294 Temporomandibular joint reconstruction using 3D printed prosthesis in bilateral ankylosis patient a case report Mr Anwer Abdullakutty, Queen Victoria Hospital, East Grinstead
- P295 Synovial chondromatosis of the temporomandibular joint with intracranial extension: a case report Dr Zakiya Ahmed, Queen's Medical Centre
- P296 Resorption of the mandibular condyle following paralysis of masticatory muscles induced by Botulinum Toxin: A case report Dr Jeyan Aziz, Great Ormond Street Hospital and University College Hospital
- P297 Piezo-electric surgery for re-ankylosis of temporomandibular joints on the Mercy Ships in West Africa Mr Leo Cheng, St Bartholomew's, Royal London & Homerton University Hospitals
- P298 Audit of TMJ Arthrocentesis at SGH Glasgow Mr Mohamed Elsapagh, University of Birmingham
- P299 *TMJ Arthroscopy: Can it Help to Predict the Progression to Open Surgery and what are the Therapeutic Benefits? Dr Benjamin Gupta,* Queen's Medical Centre, Nottingham
- P300 Creation of a Care Pathway for Temporomandibular Joint Dysfunction (TMD) at a Tertiary Referral Centre Dr Nina Kelman, St George's Hospital
- P301 An audit to assess patient outcomes in temporomandibular joint replacement surgery at Poole Hospital Dr Shriya Nair, Poole Hospital
- P302 Low level laser therapy (LLLT) in the treatment of a mixed cohort of patients with Temporomandibular Disorders (TMD): A case series Mrs Annapoorna Y Pai, Cumberland Infirmary
- P303 Temporomandibular Joint Dysfunction due to an elongated articular eminence Dr Parmar Paras, Luton and Dunstable Hospital
- P304 A service evaluation measuring compliance to conservative management with soft splint therapy and outcomes in patients suffering from temporomandibular disorder (TMD) Dr Sarah Sheik, Birmingham Dental Hospital
- P305 Retrospective analysis of hypersensitivity reaction to metal in patients listed for total replacement of the temporomandibular joint

   Dr Hao-Hsuan (Mark) Tsai, Royal Dental Hospital of Melbourne
- P306 A simple TMJ (temporomandibular joint) arthrocentesis trainer Miss Elizabeth Yeung, King's College Hospital
- P307 Hand Held Psychiatry for Temporomandibular Disorders (TMD) Miss Elizabeth Yeung, King's College Hospital



